## MOVEMENT OF CAMP IDPs

DATA COLLECTION PERIOD: 1 APRIL – 12 SEPTEMBER 2024

DISPLACEMENT TION TRACKING MATRIX

SEPTEMBER 2024



In January 2024, the Iraqi Council of Ministers announced the closure of the remaining 23 IDPs camps in the Kurdistan Region of Iraq by the end of July 2024. The International Organization for Migration's (IOM) Displacement Tracking Matrix (DTM) in Iraq launched a tracking tool in April 2024 to track the number of families leaving the camps and their main characteristics.<sup>1</sup>



## **DEPARTURES:** 8,064 Households

As of 12 September 2024, DTM recorded the departure of 8,064 families from camps with an increase of 365 families since last round on 29 August 2024. Some families left camps and arrived in their new location in March 2024, before the start of data collection in April 2024.

### DEPARTURES FROM CAMPS RECORDED AS OF 12 SEPTEMBER 2024

													2 4 4 2	5,5	66	6,640	7	7,699	8,06	4
232	57	71	1,053	1	,292	1,94	19	2,214	2,	602	3,26	5	3,668							
3-Apr	15-,	Apr	2-May	<sup>,</sup> 14	-May	30-M	1ay	6-Jun	20	)-Jun	4-Ju	I	18-Jul	1-/	Aug	15-Aug	g 2'	9-Aug	12-Se	ер
NUMBE	ER OF	= HOI	JSEHC	OLDS	PER	CAMF	P OF E	DEPAF	RTUR	E										
1,987																				
	119	933	510	480	402	337	303	246	198	109	97	70	527	399	386	204	94	455	111	97
Ashti IDP	Tazade	Shariya	Kabarto 1	Kabarto 2	Chamishku	Khanke	Rwanga Community	Berseve 2	Bajet Kandala	Berseve 1	Darkar	Dawadia	Mamrashan	Hasansham U2	Essian	Khazer M1	Sheikhan	Baharka	Harshm	Debaga 1
Sulayma	aniyah						Dahuk								Ninew	a			Erbil	

The largest number of departures was recorded from Dahuk Governorate with 3,685 departed households, mostly from Shariya camp (933 departed households) and a lesser extent from 10 other camps in the governorate. In Sulaymaniyah Governorate, both Tazade and Ashti IDP camps were formally closed by the Government of Iraq on 19 March and 11 July 2024, respectively, with 2,106 families departed. Departures have also been recorded from camp settings in Ninewa (1,610 departed households) and Erbil governorates (663 households).

### PERCENTAGE OF DEPARTURE

	5	Ashti IDP	100%	
	Sulayma niyah		100%	
	Sul	Tazade	100%	
		Shariya	39%	
		Kabarto 1	22%	
		Kabarto 2	21%	
		Chamishku	10%	
	~	Khanke	13%	
	Dahuk	Rwanga Community	13%	
	Δ	Berseve 2	21%	
		Bajet Kandala	12%	
Total in camp resident HHs		Berseve 1	13%	
Percentage of families who departed		Darkar	21%	
		Dawadia	20%	
		Mamrashan	35%	
		Hasansham U2	69%	
	ewa	Essian	16%	
	Ninewa	Khazer M1		
			29%	
		Sheikhan	14%	
N N		Baharka	49%	
$\backslash$	Erbil	Harshm	44%	
$\mathbf{X}$		Debaga 1	7%	

1 This tool tracks the departures facilitated by the Ministry of Migration and Displacement (MoMD), spontaneous departures and the departures facilitated by the Facilitated Voluntary Movement programme of IOM.

## **MOVEMENT OF CAMP IDPs**

**ARRIVALS:** 

4,662 Households

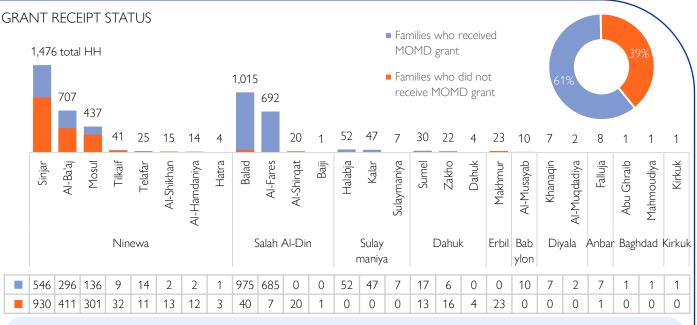
DATA COLLECTION PERIOD: 1 APRIL - 12 SEPTEMBER 2024

As of 12 September 2024, DTM recorded the arrival of 4,662 families out of the total 8,064 who departed from camps (58%). Most families arrived to Ninewa (58%) and Salah al-Din (37%) governorates.

DISPLACEMENT

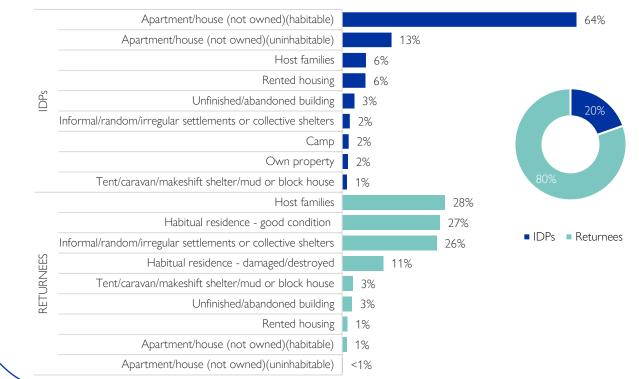
SEPTEMBER 2024

TRACKING MATRIX



Out of the 4,662 arrived households, key informants reported that 39 per cent did not receive the MoMD grant, while the rest received a return, local integration or relocation grant. There is an increase in the number of families who did not receive the grant due to the larger number of departures from Dahuk camps to Ninewa Governorate, particularly to Sinjar, Al-Ba'aj and Mosul districts, and a backlog in the registration process at the Dahuk MoMD. As a result, MoMD is prioritizing those who returned earlier, causing a delay in grant distribution. Additionally, since 12 July 2024, MoMD in Dahuk has halted the approval of return facilitation letters, except for IDPs returning through the IOM-FVM program.

Most households (80%) returned to the place where they used to reside before the 2014-2017 crisis forced them to flee (returnees). However, 20 per cent did not return to their location of origin and are considered secondarily displaced IDPs. Most of the arriving IDP households (64%) moved to apartments or houses in good condition and 13 per cent of moved to apartments or houses that are damaged or in poor condition. In addition, 6 per cent (59 IDP households) are being hosted by other families and another 6 per cent (58 IDP households) are staying in rented housing. Most returnee households are either being hosted by other families (28%), have returned to their usual residence in good condition (27%) or stayed in informal settlements (26%). In addition, 11 per cent returned to apartments or houses that are damaged or in poor condition.



### SHELTER TYPE BY POPULATION GROUP

# MOVEMENT OF CAMP IDPs

DATA COLLECTION PERIOD: 1 APRIL – 12 SEPTEMBER 2024

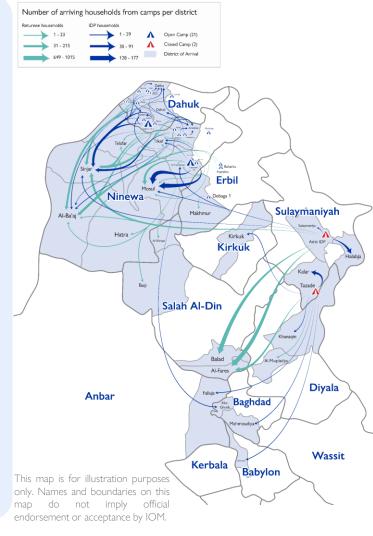
### FLOWS FROM CAMPS TO DISTRICTS OF ARRIVAL BY POPULATION GROUP

The largest return movements were recorded from Ashti IDP camp in Sulaymaniya to southern districts in Salah al-Din: Balad District (1,015 returnee families) and Al-Fares District (649 returnee families). Additionally, 74 families left Tazade camp in Sulaymaniyah Governorate for locations other than their areas of origin. Of this group, roughly two thirds went to Kalar District in Sulaymaniyah Governorate.<sup>2</sup>

In Dahuk Governorate, the largest movements were recorded from Shariya camp (518 families), most of whom (76%) returned to their area of origin in Sinjar and Al-Ba'aj districts in Ninewa Governorate. The remaining share did not return to their location of origin (24%) and are now considered to be secondarily displaced.

In Ninewa Governorate, the largest movements were recorded from Hasansham U2 Camp (368 families). Most households who left Hasansham U2 Camp did not return to their location of origin (56%) and are now considered to be secondarily displaced, mostly in Mosul District. The remaining share have returned to their area of origin, mostly in Ninewa Governorate.

DTM recorded 14 families who voluntarily moved from camps in Dahuk Governorate to other camps, including 9 families moved to Berseve 1, Kabarto 1, Kabarto 2 or Chamishku within the same governorate and 5 families moved to Mamrashan, Essian or Sheikhan camps in Ninewa Governorate. Additionally, 2 families moved from Mamrashan camp in Ninewa governorate to Chamishku camp in Dahuk Governorate.



### TOP FIVE DISTRICTS OF ARRIVAL BY CATEGORY OF SEVERITY BASED ON RETURN INDEX ROUND 21

Some arriving households have severe living conditions as indicated by Return Index data. Al-Fares and Balad districts in Salah al-Din Governorate, alongside Sinjar and Al-Ba'aj districts in Ninewa Governorate, continue to suffer from residential destruction and poor access to basic services, as well as the limited capacity and resources of local authorities to respond to the needs of this new arrivals.

District	Governorate	Category o severity	of	Number of returnee households in district	Number of returnee households from camps to district			
Sinjar	Ninewa	High		21,620	1,135			
Balad	Salah al-Din	High		12,033	1,015			
Al-Fares	Salah al-Din	High		3,001	692			
Al-Ba'aj	Ninewa	High		10,316	684			
Mosul	Ninewa	Low		179,748	131			

### METHODOLOGY

IOM DTM in Iraq launched a tracking tool in April 2024 to track the number of people leaving camps and their main characteristics. Data are collected by IOM's Rapid Assessment and Response Teams (RARTs) through field visits, phone interviews with households and close coordination with partners that include local police, MoMD, Barzani Charity Foundation (BCF), Directorate of Migration and Crisis Response in Duhok (DMCR), UNHCR and IOM's Durable Solution Programme. Data are gathered continuously and reported every two weeks.

#### © 2024 International Organization for Migration (IOM)

The opinions expressed in the report do not necessarily reflect the views of the International Organization for Migration (IOM). The designations employed and the presentation of material throughout the report do not imply the expression of any opinion whatsoever on the part of IOM concerning the legal status of any country, territory, city or area, or of its authorities, or concerning its frontiers or boundaries. The following citation is required when using any data and information included in this information product: 'International Organization for Migration (IOM), September 2024. *DTM Tracking Tool: Movements of Camp IDPs*. IOM, Iraq.' For more information on terms and conditions of DTM information products, please refer to: <u>https://dtm.iom.int/terms-and-conditions</u>.



SEPTEMBER 2024

DISPLACEMENT